Business Update



Members 300 Equivalents 194



Individuals - 130

Teams:

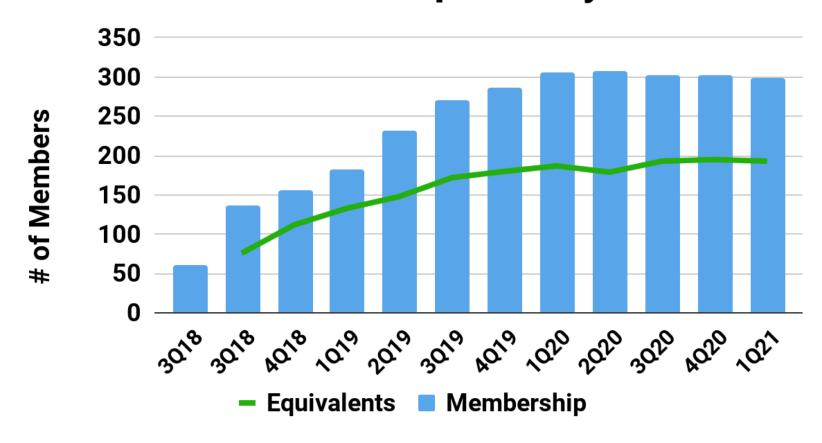
2-member - 40

3-member - 3

4-member - 21

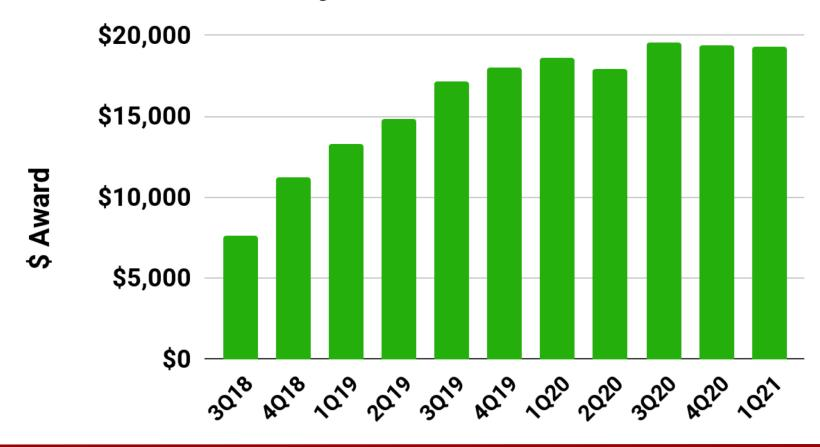


Membership History





Quarterly \$ Award Granted





Survey Results: Meetings

Have you attended our virtual meetings?

Yes	67	41%
No	77	47%
No Response	19	12%
	163	100%

- I don't feel my attendance is necessary we vote ahead
- Scheduling conflict
- Prefer in person meetings
- Internet issues



Survey Results: Meetings

Do you like to see guest speakers at our virtual meetings?

Yes	75	46%
No	5	3%
No Preference	67	41%
No Response	16	10%
Total	163	100%

- Enjoy hearing from previous award recipients
- How to be a better philanthropist
- The needs of the community
- Community members helped by nonprofits



Survey Results: Award Split

How would you like to see the award split?

		ount	%	
A. 100/0/0		14	8.6%	
B. 80/10/10		53	32.7%	
C. 50/25/25		95	58.6%	
	Total	162	100.0%	

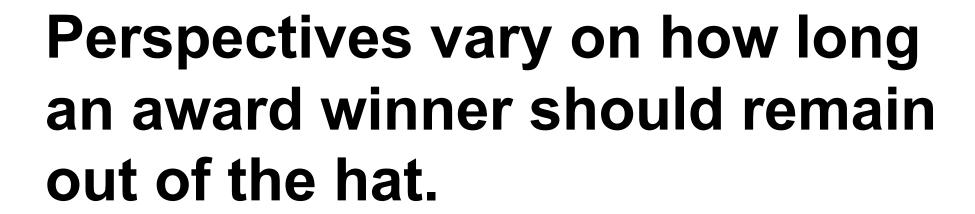


Time out of the hat: Main award 12 mtgs & Runners-up 8 mtgs

Survey Results: Other Feedback

- Lots of positive feedback and thanks!
- Proud to be part of 100 WWC & helping the community
- Concern about previous award winners coming back into the hat while others have been selected
- Concern about award winner staying out of hat too long
- Appreciate surveys & being asked for feedback
- Would be nice to hear from runners up, too
- Would like to focus giving more on immediate needs
- Look forward to meeting in person but hope Zoom continues to be an option

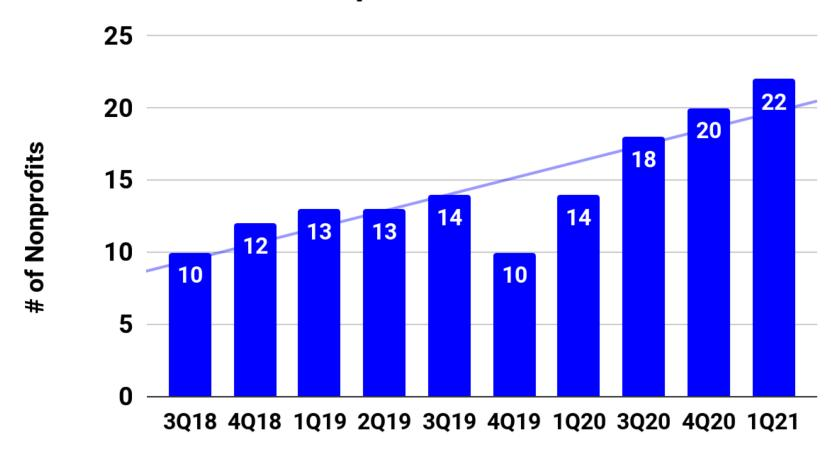




Let's look at some facts & data...

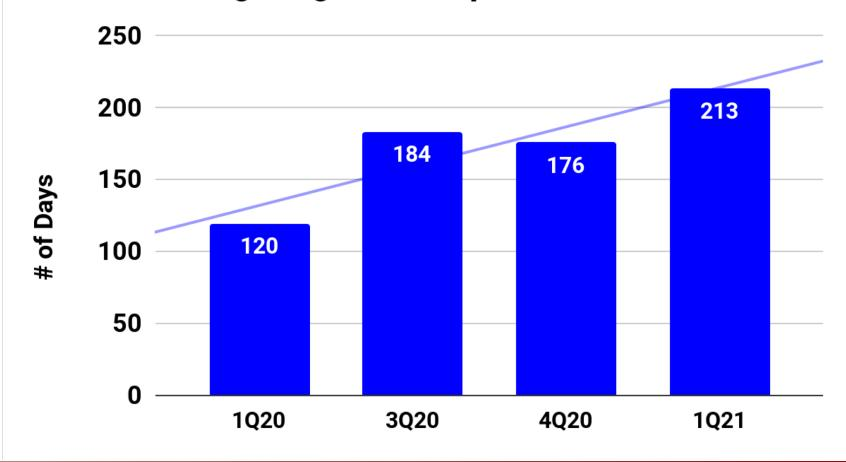


of Nonprofits in the Hat



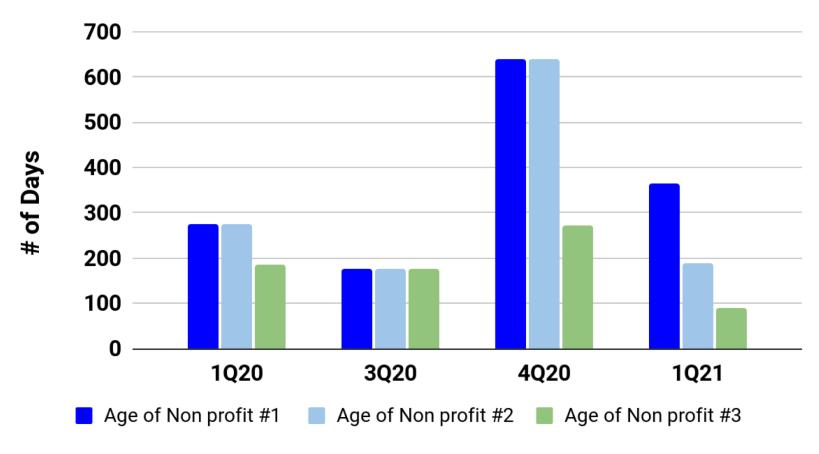


Average "Age" of Nonprofit in the Hat





of Days Nonprofit "Waited in the Hat"





1/25/21 - Days Nonprofits have been in Hat

